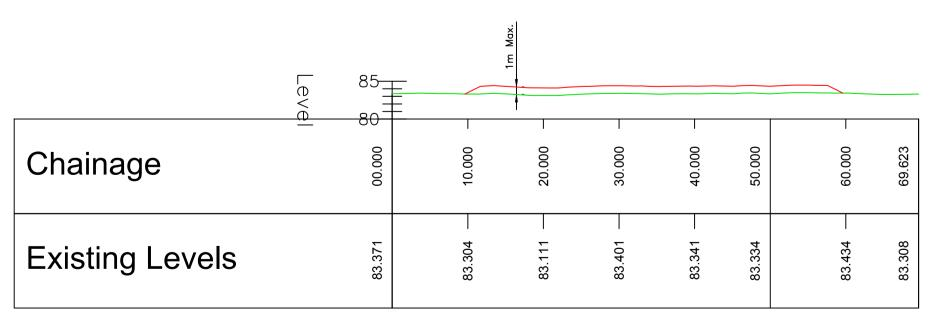


PR-1 SECTION A

SCALE: H 1:500,V 1:500. DATUM: 80.000



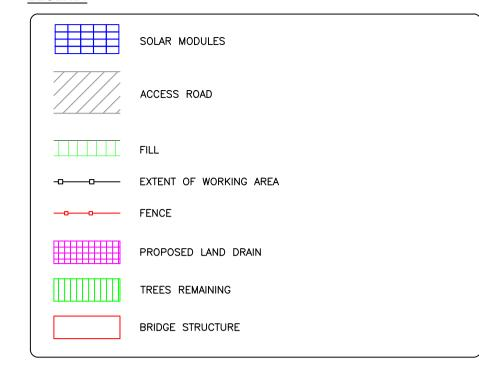
PR-1 SECTION B

SCALE: H 1:500,V 1:500. DATUM: 80.000

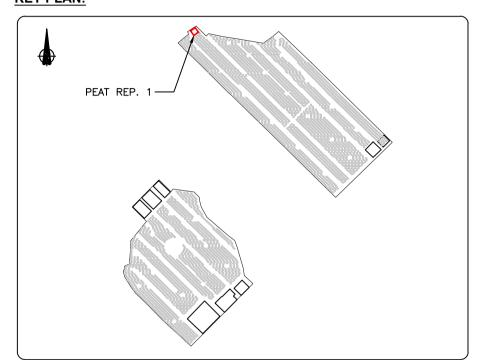
NOTES:

- 1. ALL DRAWINGS TO BE READ IN CONJUNCTION WITH THE SPECIFICATION AND ALL ENGINEER'S DRAWINGS. ANY DISCREPANCIES ARE TO BE NOTED IN WRITING TO THIS OFFICE IMMEDIATELY PRIOR TO COMMENCING THE
- 2. ALL DIMENSIONS ARE IN m U.N.O. NO DIMENSIONS SHALL BE SCALED FROM THE DRAWINGS. ALL DIMENSIONS SHALL BE CHECKED ON SITE.
- 3. LEVELS IN m TO MALIN HEAD DATUM.

LEGEND:



KEY PLAN:



						ш
1	18/10/18	CLIENT NAME REVISED	SB	KMcC	вм	
0	31/07/18	ISSUED FOR PLANNING	SB	KMcC	вм	
REV	DATE	REVISION DESCRIPTION	DRN	PROD	VER	7
	JENT PROVAL	PURPOSE OF ISSUE - PRELIMINARY UNLESS INDICATION PLANNING TENDER CONSTRUCTION	_	AS-B	UILT 🗀]
CLIE	ENT	ESB WIND DEVELOPMENT LTD. AND BORD NA MÓNA POWERGEN LTD.				_

TIMAHOE NORTH SOLAR PROJECT

PEAT REPOSITORY 1 PLAN & SECTIONS

PRODUCTION UNIT CIVIL & ENVIRONMENTAL ENGINEERING



One Dublin Airport Central, Dublin Airport, Cloghran, Co. Dublin Tel: 353 1 703 8000 Email: marketing@esbi.ie ESB International is a trading name of

S. Bolton K. McCloy B. Murphy F. Quigley 31/07/2018 CLIENT REF SCALE

ESBI Engineering & Facility Management Ltd.

1:500 DRAWING NUMBER SHEET REV QS-000218-01-D453-009